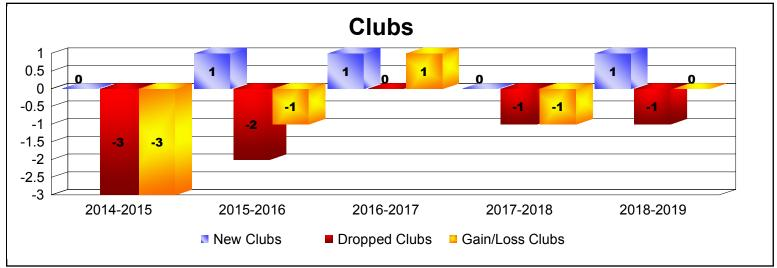
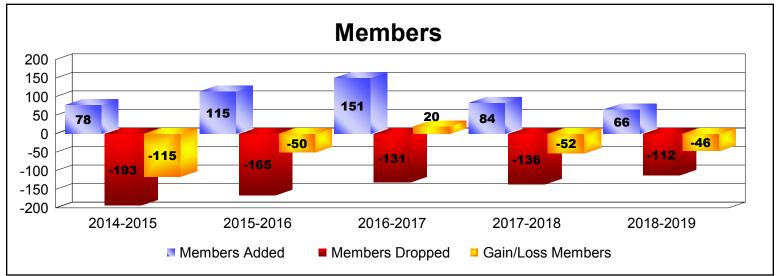
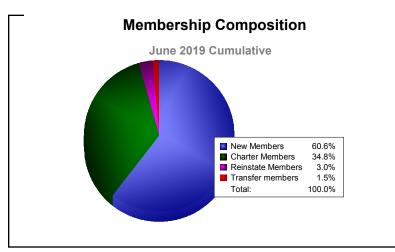
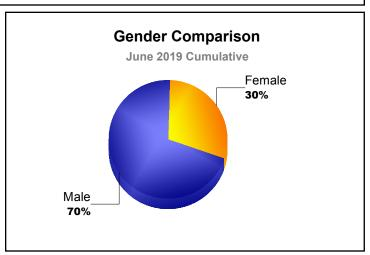
District 9 SE As of June 2019 Cumulative

Year	New Clubs	Dropped Clubs	Gain/ Loss Clubs	New Members	Charter Members	Reinstate Members	Transfer Members	Total Member Added	Total Members Dropped	Gain/ Loss Members
2014-2015	0	-3	-3	71	0	3	4	78	-193	-115
2015-2016	1	-2	-1	76	30	5	4	115	-165	-50
2016-2017	1	0	1	100	46	2	3	151	-131	20
2017-2018	0	-1	-1	80	0	4	0	84	-136	-52
2018-2019	1	-1	0	40	23	2	1	66	-112	-46
Average	1	-1	-1	73	20	3	2	99	-147	-49









MBR0065 Page 1 of 1 10/3/2019 3:09:32PM